

>eex >epexspot >eexasia >nodal >ecc >nodalclear >grexel >pxe

EEX Group Volumes Power Derivatives - February

Commodity	February 2024	February 2023	Change
EEX Power Derivatives Market Europe (MWh)	614,026,098	295,307,581	108%
German Power Futures	436,489,588	215,862,390	102%
French Power Futures	85,244,071	32,562,568	162%
Italian Power Futures	41,968,427	25,262,960	66%
Spanish Power Futures	17,193,714	5,170,899	233%
Dutch Power Futures	10,627,364	6,299,767	69%
Hungarian Power Futures	9,053,491	4,431,108	104%
Swiss Power Futures	3,938,438	738,946	433%
Austrian Power Futures	2,810,729	1,180,134	138%
Nordic Power Futures	1,908,359	31,526	5,953%
Belgian Power Futures	1,585,449	559,262	183%
Other CSEE Power Futures ¹	1,945,870	1,538,802	26%
Greek Futures	761,435	411,265	85%
GB Power Futures	280,163	289,024	-3%
Power Options	219,000	968,930	-77%
EEX Power Derivatives Market Japan (MWh)	6,626,244	2,401,812	176%
Nodal Power Derivatives Market US (MWh)	379,112,811	291,911,378	30%
EPEX Power Spot Market Europe (MWh) ²	67,140,046	53,199,131	26%
EEX Group Global Power Total (MWh)	1,066,905,199	642,819,902	66%

Record volumes in German, French and Japanese power.

High market shares of > 85% in Top4 power markets.

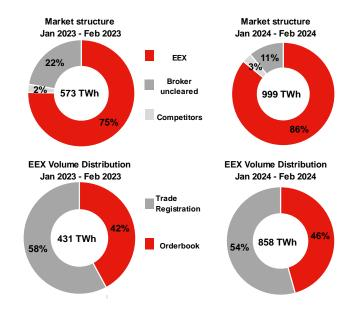
YoY volume growth in Nordic (5953%), Swiss (433%) and Spanish (233%) power.

¹ Includes EEX-PXE Czech, Polish, Slovakian, Slovenian, Serbian, Romanian and Bulgarian Power Futures 2 Includes EPEX SPOT, SEEPEX & PXE power spot volumes.

EEX Market shares

	EEX Market share			
Product	Feb 2024	Feb 2023	YTY Comparison	
German power futures	86%	74%	12 %	
French power futures	93%	90%	♠ 3%	
Italian power futures	98%	75%	1 23%	
Spanish power futures	92%	89%	♠ 3%	
Hungarian power futures	95%	92%	♠ 3%	
Dutch power futures	79%	50%	• 29%	
Belgian power futures	44%	22%	• 22%	
Swiss power futures	60%	22%	1 38%	
Japanese power futures	100%	98%	1 2%	
Nordic power futures	4%	0%	4 %	
GB power futures	1%	0%	1 %	

EEX German Power Futures







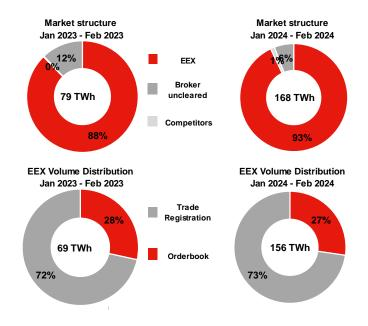




¹ The calculation of EEX' market share is based on the figures published by the exchanges and the London Energy Brokers' Association (LEBA) every month

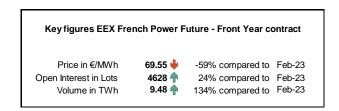
² Source: Thomson Reuters

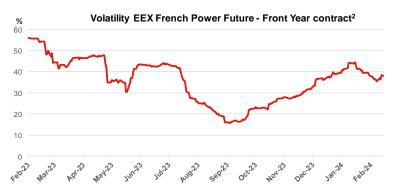
EEX French Power Futures







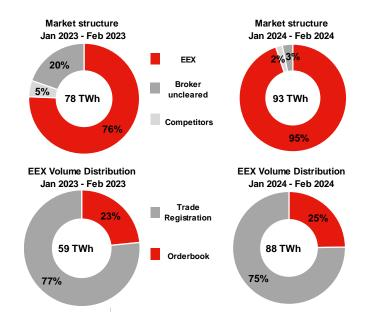


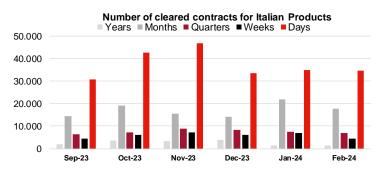


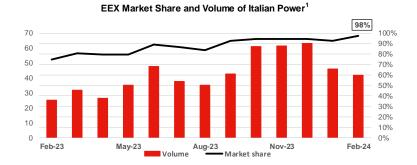
¹The calculation of EEX' market share is based on the figures published by the exchanges and the London Energy Brokers' Association (LEBA) every month-

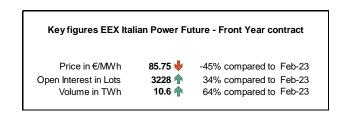
² Source: Thomson Reuters

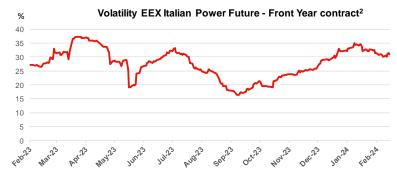
EEX Italian Power Futures







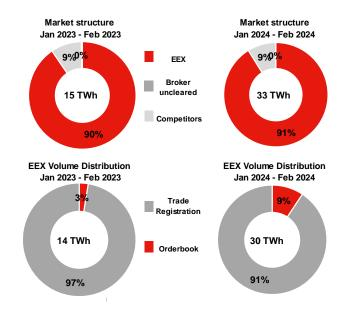


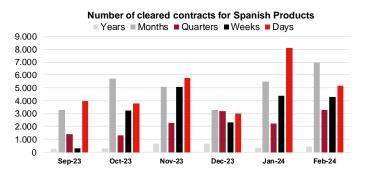


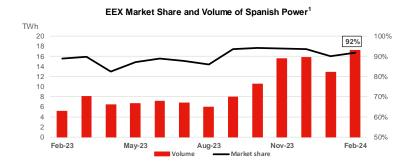
¹The calculation of EEX' market share is based on the figures published by the exchanges and the London Energy Brokers' Association (LEBA) every month

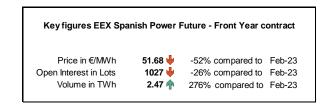
² Source: Thomson Reuters

EEX Spanish Power Futures









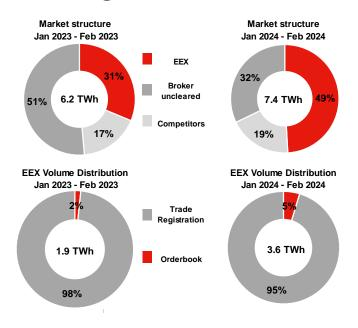


¹ The calculation of EEX' market share is based on the figures published by the exchanges and the London Energy Brokers' Association (LEBA) every month-

² Source: Thomson Reuters

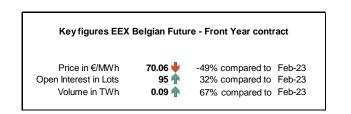
Feb-24

EEX Belgian Power Futures





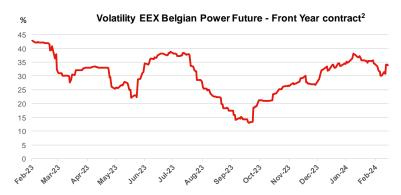
EEX Market Share and Volume of Belgian Power¹ TWh 3,0 60% 44% 2,5 50% 2,0 40% 1,5 30% 1,0 20% 0,5 10% 0% 0.0



Aug-23

Market share

■ Volume

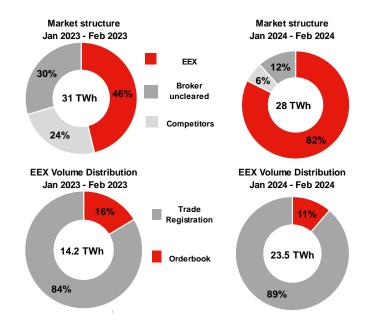


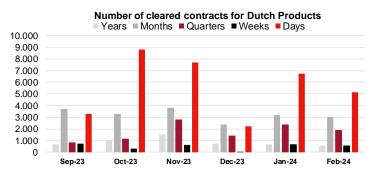
¹ The calculation of EEX' market share is based on the figures published by the exchanges and the London Energy Brokers' Association (LEBA) every month

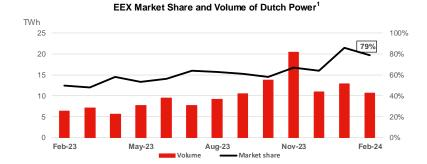
Feb-23

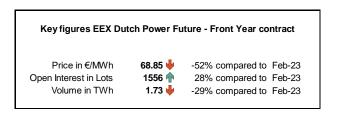
² Source: Thomson Reuters

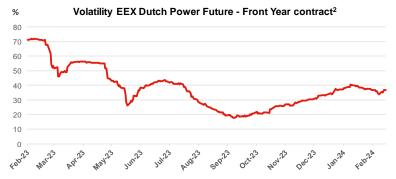
EEX Dutch Power Futures







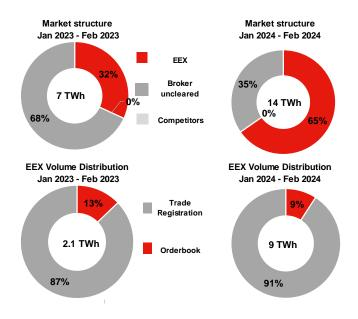


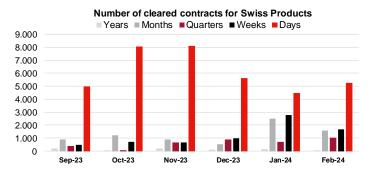


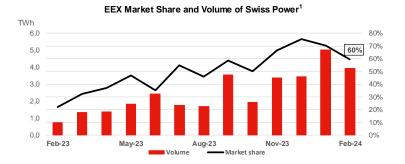
¹ The calculation of EEX' market share is based on the figures published by the exchanges and the London Energy Brokers' Association (LEBA) every month

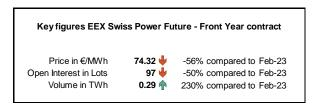
² Source: Thomson Reuters

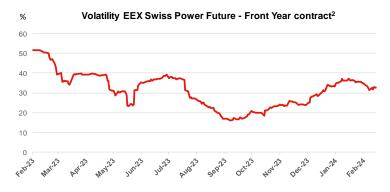
EEX Swiss Power Futures







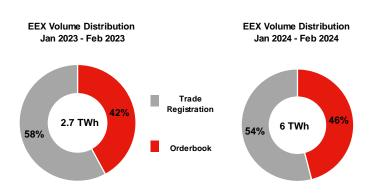




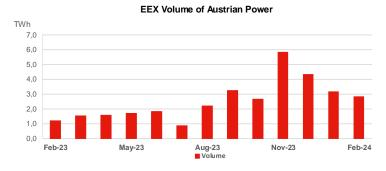
¹ The calculation of EEX' market share is based on the figures published by the exchanges and the London Energy Brokers' Association (LEBA) every month

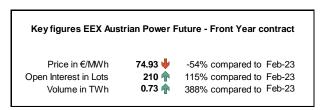
² Source: Thomson Reuters

EEX Austrian Power Futures



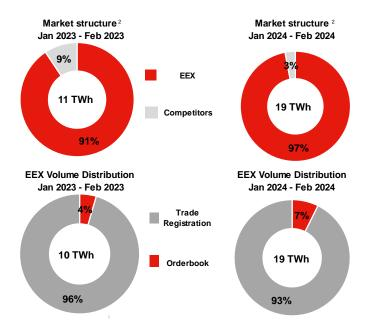






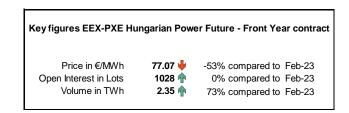


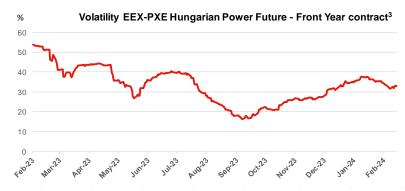
EEX Hungarian Power Futures









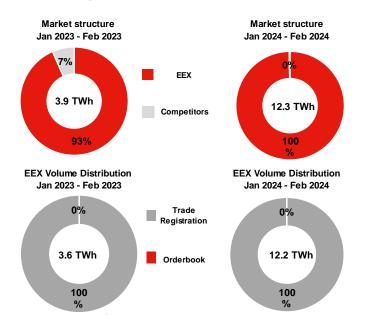


¹ The calculation of EEX' market share is based on the figures published by the exchanges and the London Energy Brokers' Association (LEBA) every month-

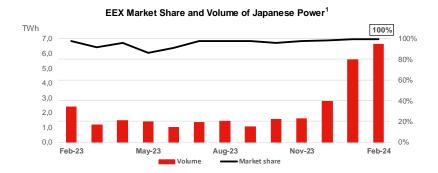
² The category "Broker uncleared" is not included in the market structure (no data available).

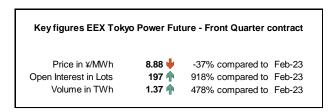
³ Source: Thomson Reuters

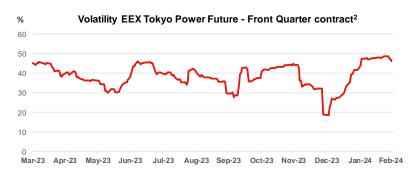
EEX Japanese Power Futures











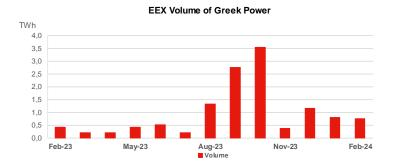
¹The calculation of EEX' market share is based on the figures published by the exchanges and the London Energy Brokers' Association (LEBA) every month-

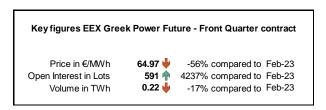
² Source: Thomson Reuters

EEX Greek Power Futures







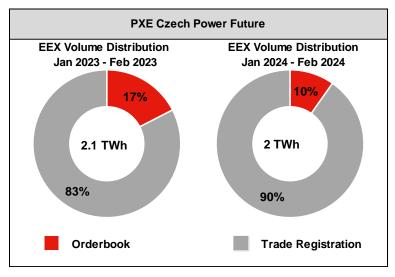






¹ The calculation of EEX' market share is based on the figures published by the exchanges and the London Energy Brokers' Association (LEBA) every month

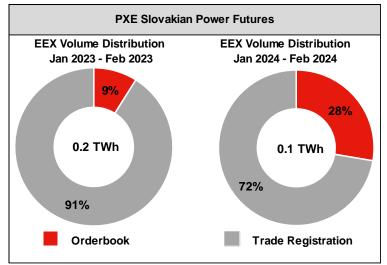
² Source: Thomson Reuters

EEX Eastern-European Power Futures









Other EEX Power Derivatives Markets

Product	EEX Volume	EEX Volume	EEX Volume
	Jan 2024 - Feb 2024	Jan 2023 - Feb 2023	YTY Comparison
Nordic Power Futures	5.6 TWh	0.5 TWh	♠ 966%
GB Power Futures	0.5 TWh	0.4 TWh	♠ 28%
PXE Polish Power Futures	0 TWh	0 TWh	-
PXE Bulgarian Power Futures	0.9 TWh	0.1 TWh	№ 1202%
PXE Serbian Power Futures	0 TWh	0.1 TWh	⊎ -65%
PXE Croatian Power Futures	0 TWh	-	-

EEX Options on Power Futures

Product	EEX Volume Jan 2024 - Feb 2024	EEX Volume Jan 2023 - Feb 2023	EEX Volume YTY Comparison
German Power Options	0.2 TWh	1.5 TWh	⊎ -86%
French Power Options	0 TWh	0 TWh	-
Spanish Power Options	0 TWh	0 TWh	-
Italian Power Options	0 TWh	0 TWh	-

Thank you

Contact

Business Development

Steffen Riediger

Tel. +49 341 2156 528

@ steffen.riediger@eex.com

Sales Europe

Tim Greenwood

Tel. +49 341 2156 212

@ tim.greenwood@eex.com

