

Overview of EEX Gas markets offering

Physical Spot Market

Hourly, Within-Day, Day-Ahead, Weekend and Individual Days, TSO balancing products

Physical Futures Market (on-exchange and OTF) Month, Quarter, Season, Calendar, TTF Options

Cash-settled Futures (EGSI Futures)

Daily, Weekend, Weekly, Month, Quarter, Season, Calendar

Spreads

Location spreads between different market areas Time spreads (Futures only)

LNG Offer

Cash-settled JKM Futures

Trading Hours

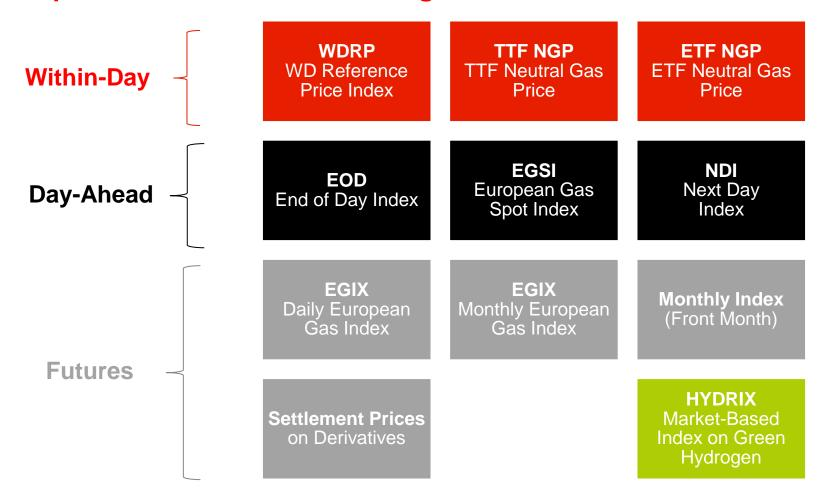
Spot Products: 24/7

Futures: 8:00am – 6:00pm CET



EEX Gas price references

Transparent & reliable reference signal to the market



Data and calculation methodologies are published on our website https://www.eex.com/en/markets/natural-gas/eex-natural-gas-indices

© EEX Group, 2024

EEX Group Gas Volumes – March 2024

	March 2024	March 2023	Change
EEX Gas Spot Market	260,446,388	322,221,541	-19.2%
CEGH VTP Gas Spot	16,335,199	13,713,341	+19.1%
CZ VTP Gas Spot	1,455,631	2,121,231	-31.4%
ETF Gas Spot	2,216,562	2,511,810	-11.8%
NBP Gas Spot	16,548,254	12,895,916	+28.3%
PEG Gas Spot	29,900,997	35,763,403	-16.4%
PVB Gas Spot	1,920	2,000	-4.0%
THE Gas Spot	60,485,713	96,861,275	-37.6%
TTF Gas Spot	110,394,389	127,059,231	-13.1%
ZTP Gas Spot	23,107,723	31,148,059	-25.8%

EEX Gas Derivatives Market	286,123,737	318,179,765	-10.1%
CEGH VTP Gas Futures	15,014,116	17,111,355	-12.3%
CZ VTP Gas Futures	339,551	526,512	-35.5%
NBP Gas Futures	16,002	879	> 200%
PEG Gas Futures	28,841,766	45,535,469	-36.7%
PSV Gas Futures	1,997,400	4,059,936	-50.8%
PVB Gas Futures	5,466,440	5,879,170	-7.0%
THE Gas Futures	43,676,924	65,317,412	-33.1%
TTF Gas Futures	190,351,058	176,617,392	+7.8%
ZTP Gas Futures	420,480	3,131,640	-86.6%
FEX GAS TOTAL	640.401.306	546.570.125	-15%

- Context of mild temperatures and gas storage at record levels
- Spot volumes increased by 30 Twh vs February
- THE spot volumes represent 55% of TTF spot volumes

- TTF futures volumes up +8%
- Financial players increasing their participation.

EEX Gas market share estimation - March 2024

	March 2023	March 2024	YTY Comparison	
CEGH VTP Gas Spot	91.99%	96.12%	1	+4.1%
PEG Gas Spot	97.11%	97.65%	1	+0.5%
THE Gas Spot	95.27%	97.66%	1	+2.4%
TTF Gas Spot	95.38%	97.79%	1	+2.4%
ZTP Gas Spot	99.88%	98.99%	1	-0.9%
CEGH VTP Gas Futures	36.77%	29.80%	1	-7.0%
NBP Gas Futures	0.00%	0.00%	1	+0.0%
PEG Gas Futures	37.51%	26.78%	1	-10.7%
PSV Gas Futures	2.99%	1.33%	1	-1.7%
THE Gas Futures	27.73%	15.26%	1	-12.5%
TTF Gas Futures	3.98%	3.36%	1	-0.6%
ZTP Gas Futures	18.50%	3.56%	1	-14.9%

OTC volume estimation are based on LEBA's daily Market Data reports for Spot volume And on LEBA's Monthly report for Derivatives Volume

100%

-20.312

-13.1%

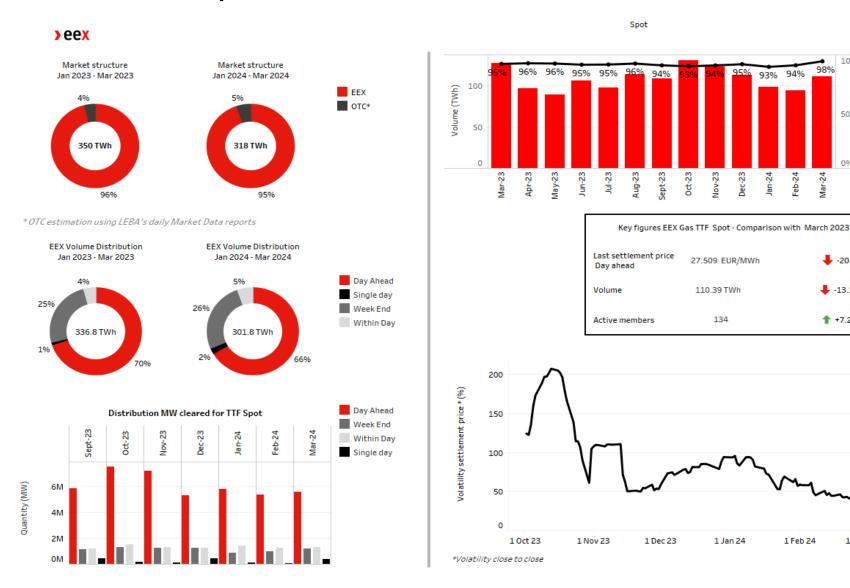
+7.2%

1 Mar 24

1 Feb 24

Feb-24 Mar-24

EEX Gas Spot TTF



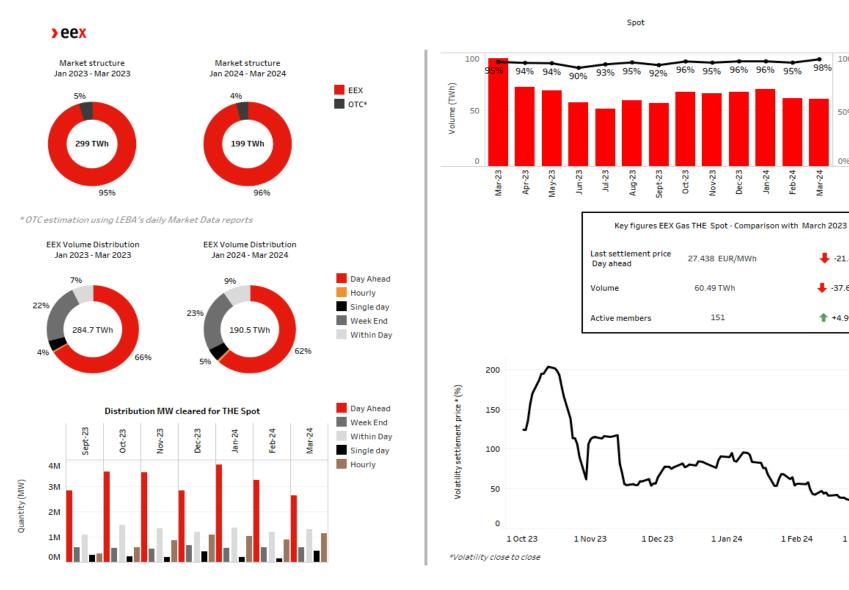
100%

-21.471

-37.6%

+4.9%

EEX Gas Spot THE



1 Mar 24

100%

Mar-24

-19.958

-16.4%

-1.2%

1 Mar 24

1 Feb 24

97%

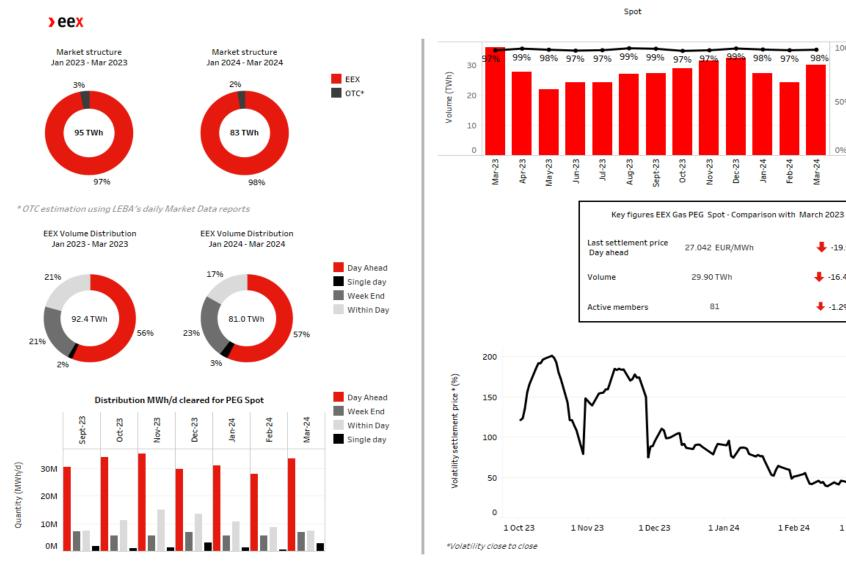
29.90 TWh

81

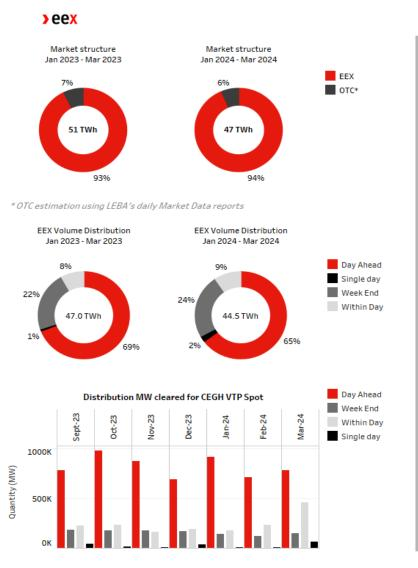
1 Jan 24

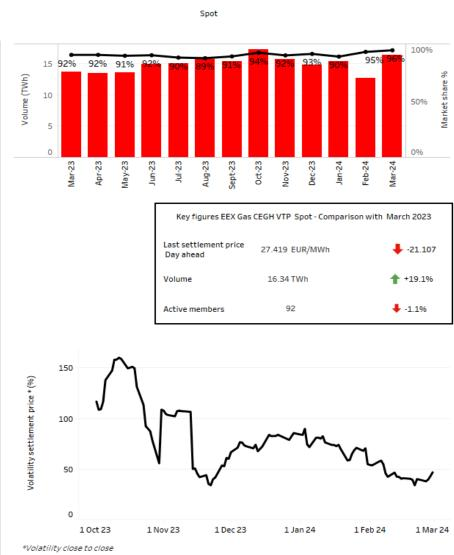
98% 97%

EEX Gas Spot PEG



EEX Gas Spot CEGH VTP





Mar-24

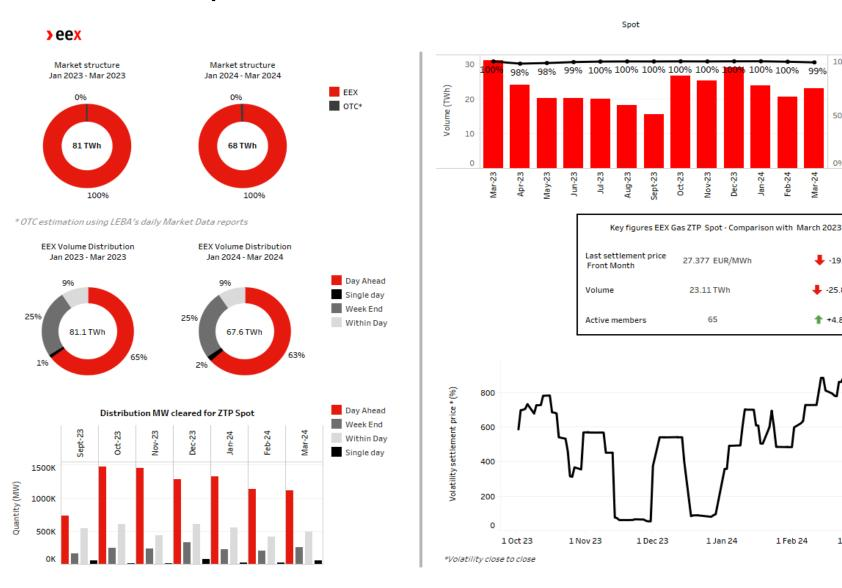
-19.696

-25.8%

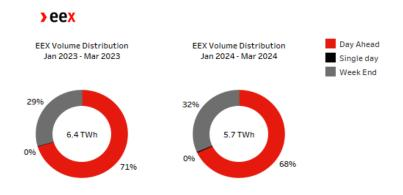
+4.8%

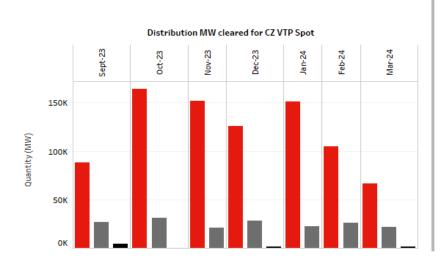
1 Mar 24

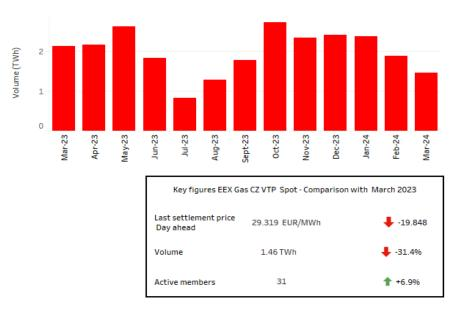
EEX Gas Spot ZTP

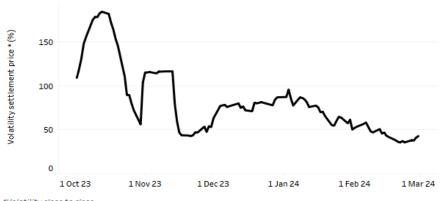


EEX Gas Spot CZ VTP



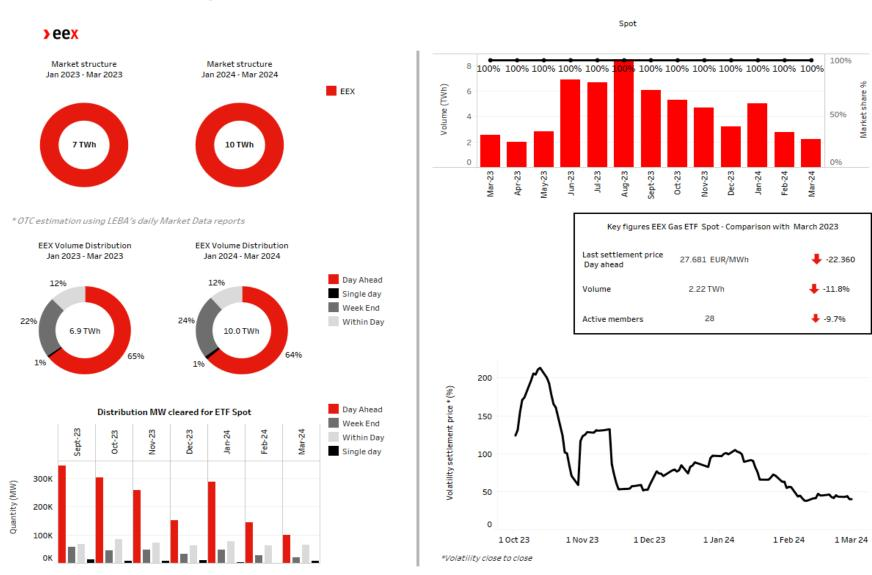






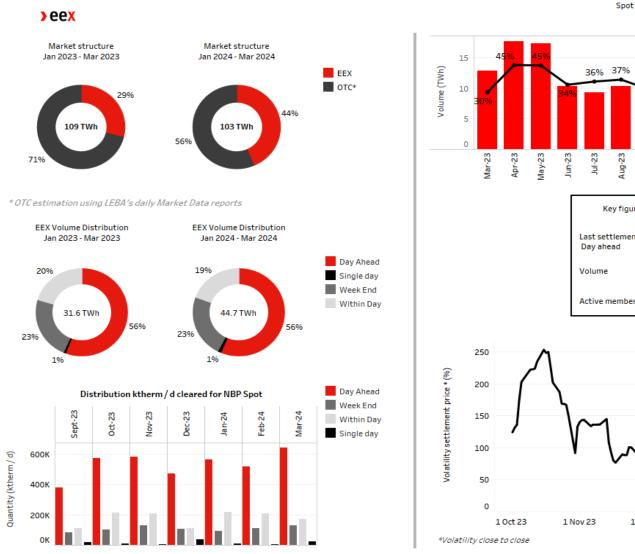
*Volatility close to close

EEX Gas Spot ETF



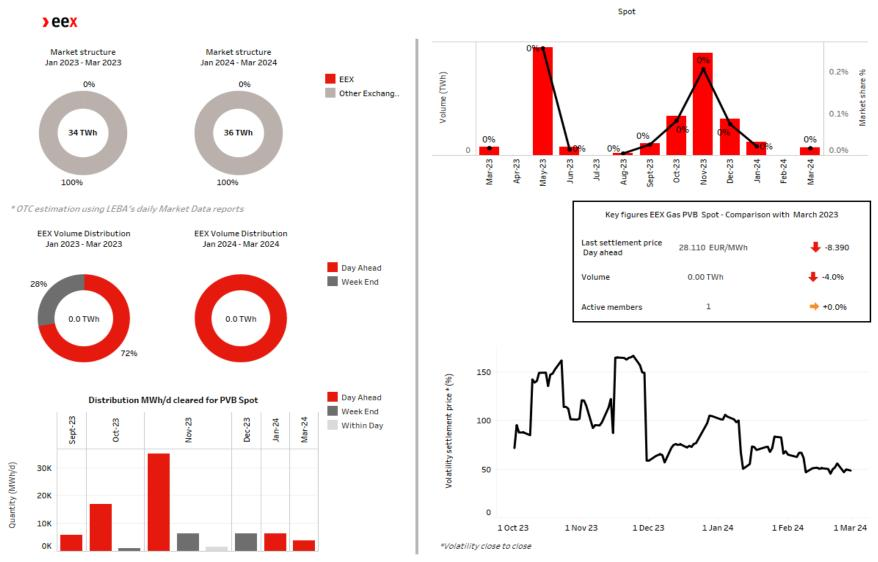
^{*} Data from other venues is not included in this report due to a lack of availability © EEX Group, 2023

EEX Gas Spot NBP



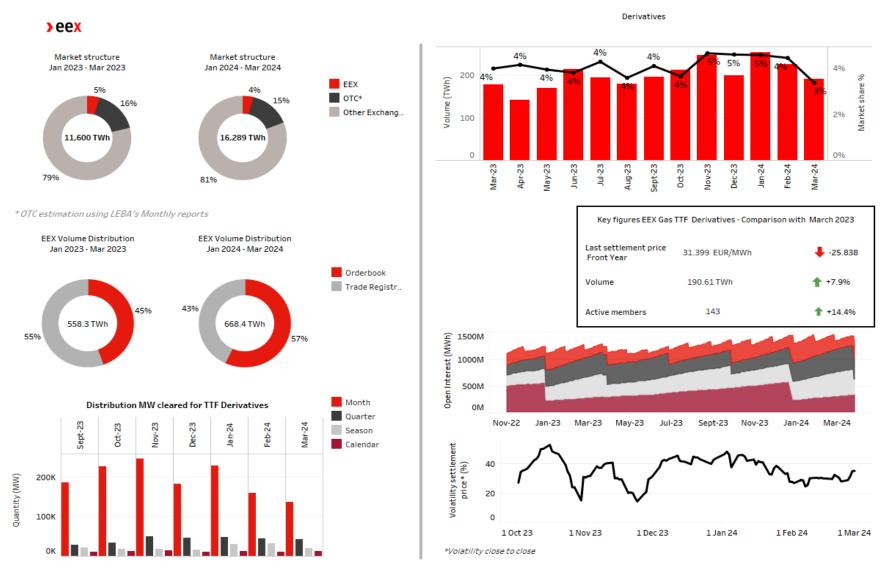
36% 37% Market share 20% Oct-23 Nov-23 Key figures EEX Gas NBP Spot - Comparison with March 2023 Last settlement price -50.554 66.533 p/th 16.55 TWh +28.3% 59 **+15.7**% Active members 1 Mar 24 1 Dec 23 1 Jan 24 1 Feb 24

EEX Gas Spot PVB

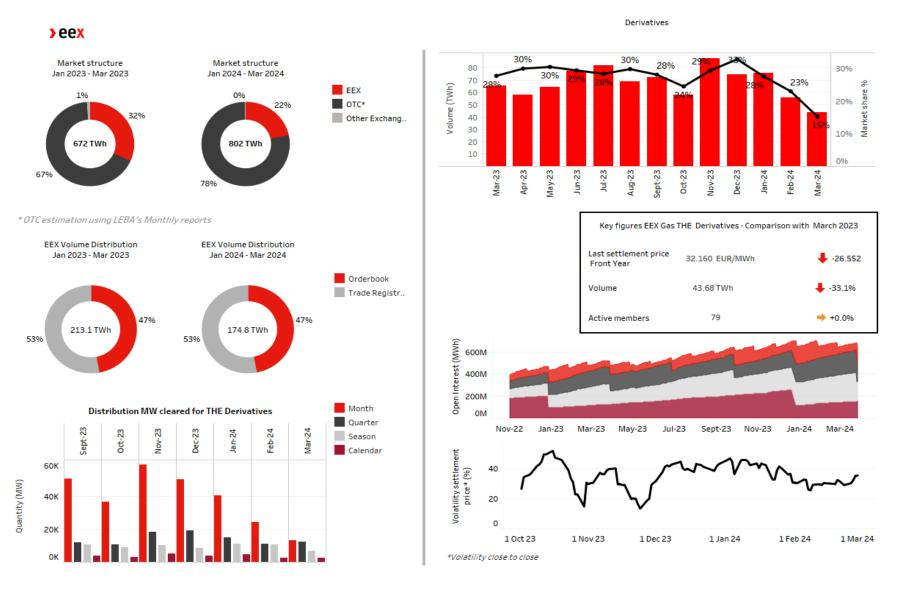


^{*} Data from other venues is not included in this report due to a lack of availability © EEX Group, 2023

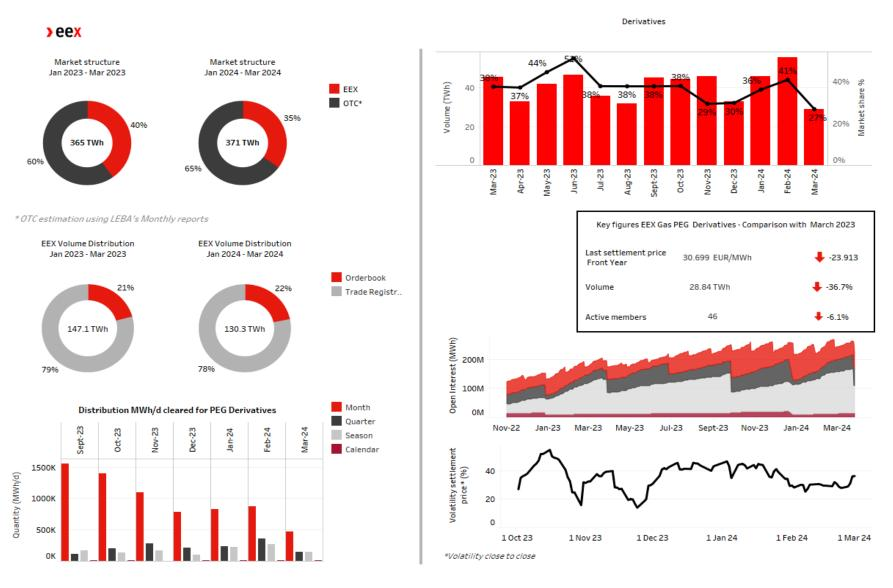
EEX Gas Derivatives TTF



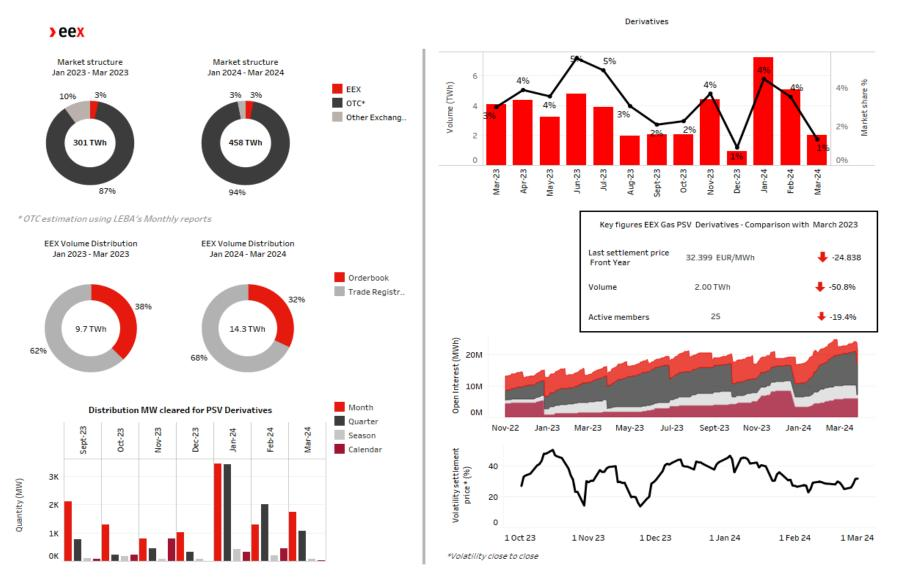
EEX Gas Derivatives THE



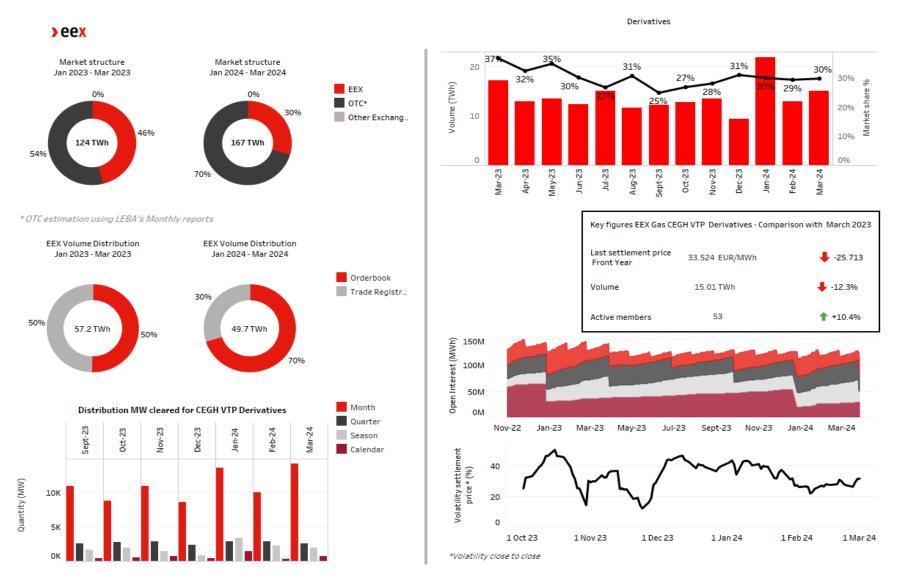
EEX Gas Derivatives PEG



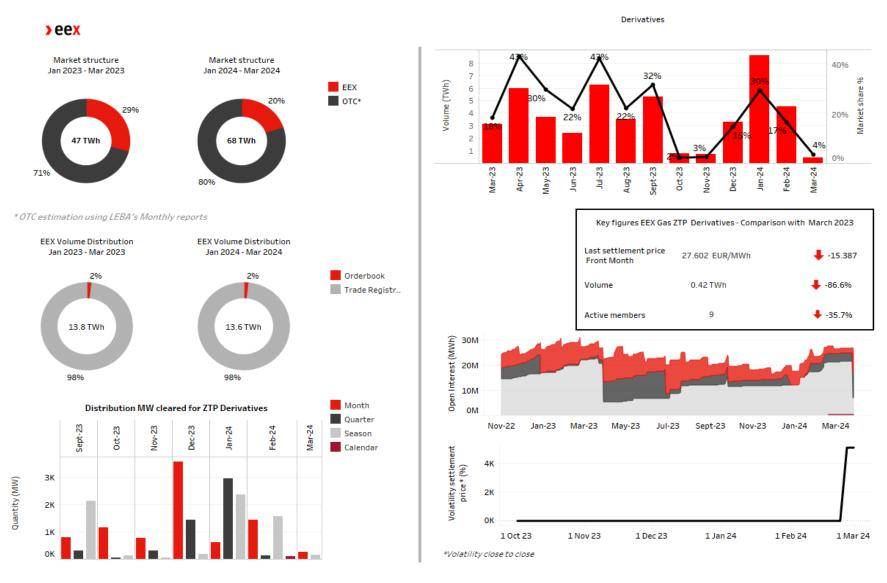
EEX Gas Derivatives PSV



EEX Gas Derivatives CEGH VTP

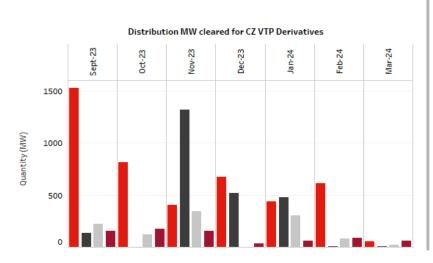


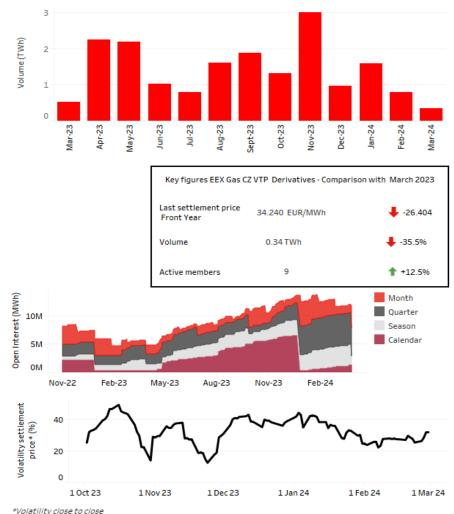
EEX Gas Derivatives ZTP



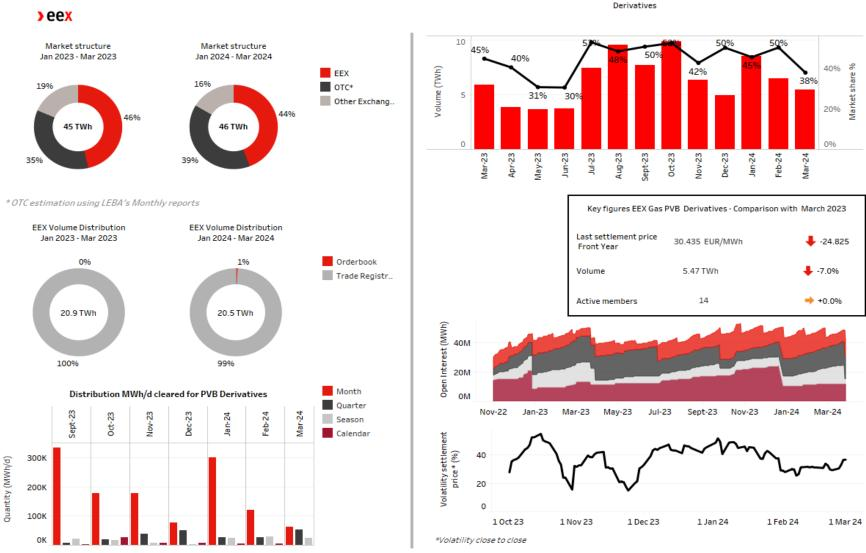
EEX Gas Derivatives CZ VTP





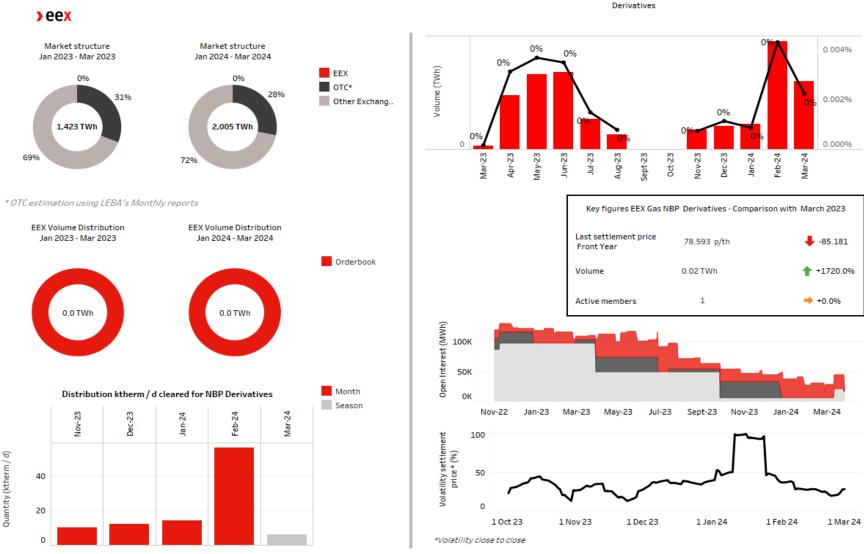


EEX Gas Derivatives PVB



^{*} Data from other venues is not included in this report due to a lack of availability © EEX Group, 2023

EEX Gas Derivatives NBP



^{*} Data from other venues is not included in this report due to a lack of availability © EEX Group, 2023