

>eex >epexspot >eexasia >nodal >ecc >nodalclear >grexel >pxe

EEX Group Volumes Year 2020 Power Derivatives

Commodity	Year 2020	Year 2019	Change
EEX Power Derivatives Market Europe (MWh)	4,736,334,586	3,972,612,379	19%
German Power Futures	3,006,053,525	2,596,674,325	16%
French Power Futures	550,907,818	356,399,216	55%
Italian Power Futures	545,759,553	568,552,607	-4%
Hungarian Power Futures	220,142,027	124,719,329	77%
Spanish Power Futures	189,399,417	150,853,968	26%
Other CSEE Power Futures ¹	57,665,726	61,684,821	-7%
Dutch Power Futures	47,228,932	31,036,412	52%
Austrian Power Futures	12,937,290	15,081,892	-14%
Swiss Power Futures	7,511,076	8,239,310	-9%
Nordics Power Futures	5,589,278	894,706	525%
Belgian Power Futures	5,235,366	2,350,345	123%
Other Power Futures Markets Europe ²	3,780,493	5,097,724	-26%
UK Power Futures	3,545,992	616,650	475%
Power Options	80,578,093	50,411,074	60%
EEX Power Derivatives Market Japan (MWh)	587,172	n/a	n/a
Nodal Power Derivatives Market US (MWh)	1,718,837,611	1,857,109,762	-7%
EPEX Power Spot Market Europe (MWh) ³	621,608,883	597,982,246	4%
Total Volume EPEX Day-Ahead	510,439,121	506,323,212	1%
Total Volume EPEX Intraday	111,169,762	91,659,033	21%
EEX Group Global Power Total (MWh)	7,077,368,252	6,427,704,387	10%

4,736 TWhtraded in EEX
European Power
in 2020

+10%
overall increase in
EEX Group Power

587.2 GWh
total trading volume
Japanese Power
Derivatives since
launch in May 2020

2

Includes EEX-PXE Czech, Polish, Slovakian, Slovenian, Serbian, Romanian and Bulgarian Power Futures
 Other markets includes EEX Greek Power Futures and German/Austrian Power Futures.
 Includes EPEX SPOT. SEEPEX & PXE power spot volumes.

EEX Group Volumes December Power Derivatives

Commodity	December 2020	December 2019	Change
EEX Power Derivatives Market Europe (MWh)	400,475,841	360,290,817	11%
German Power Futures	249,273,758	208,734,137	19%
Italian Power Futures	49,096,540	54,515,928	-10%
French Power Futures	47,947,333	43,023,202	11%
Hungarian Power Futures	18,051,518	12,706,803	42%
Spanish Power Futures	16,323,151	23,817,281	-31%
Other CSEE Power Futures ¹	6,810,382	6,186,162	10%
Austrian Power Futures	3,034,505	4,580,551	-34%
Dutch Power Futures	2,856,985	2,724,513	5%
Swiss Power Futures	1,210,771	2,264,636	-47%
Other Power Futures Markets Europe ²	593,280	13,728	4222%
Nordics Power Futures	564,861	178,275	217%
Belgian Power Futures	440,912	92,346	377%
UK Power Futures	332,845	60,715	448%
Power Options	3,939,000	1,392,540	183%
EEX Power Derivatives Market Japan (MWh)	108,516	n/a	n/a
Nodal Power Derivatives Market US (MWh)	104,797,982	122,117,497	-14%
EPEX Power Spot Market Europe (MWh) ³	55,806,857	53,693,105	4%
Total Volume EPEX Day-Ahead	45,726,374	44,618,011	2%
Total Volume EPEX Intraday	10,080,483	9,075,093	11%
EEX Group Global Power Total (MWh)	561,189,196	536,101,419	5%

+42 % increase in Hungarian Power Futures

+448% increase in UK Power Futures

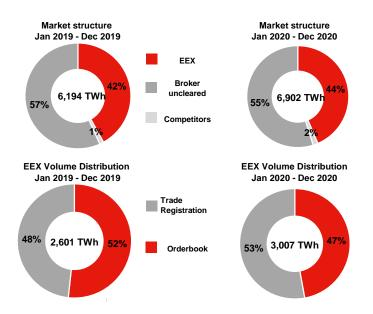
55.8 TWh

new high on
European Power Spot
Markets

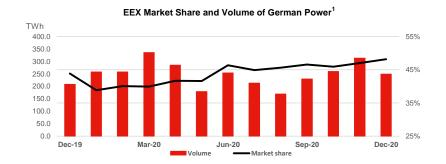
¹ Includes EEX-PXE Czech, Polish, Slovakian, Slovenian, Serbian, Romanian and Bulgarian Power Futures 2 Other markets includes EEX Greek Power Futures and German/Austrian Power Futures.

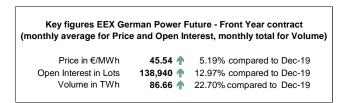
³ Includes EPEX SPOT, SEEPEX & PXE power spot volumes.

EEX German Power Futures







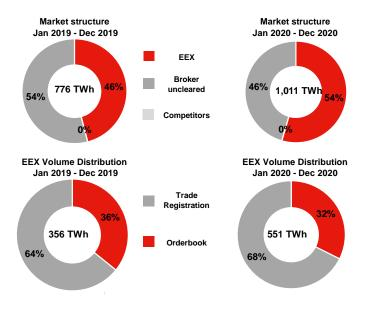




¹The calculation of EEX' market share is based on the figures published by the exchanges and the London Energy Brokers' Association (LEBA) every month-

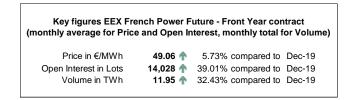
² Source: Thomson Reuters

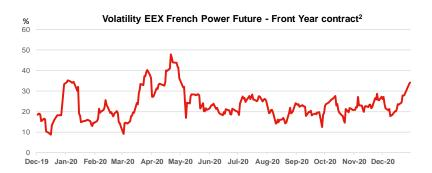
EEX French Power Futures







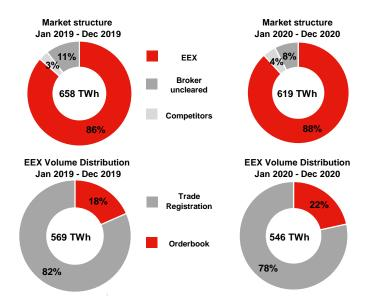


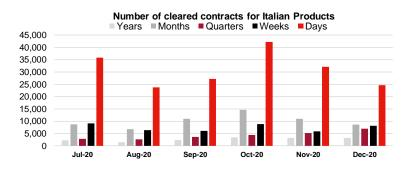


¹The calculation of EEX' market share is based on the figures published by the exchanges and the London Energy Brokers' Association (LEBA) every month-

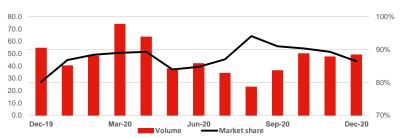
² Source: Thomson Reuters

EEX Italian Power Futures





EEX Market Share and Volume of Italian Power¹



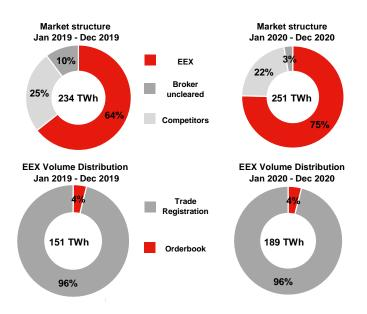


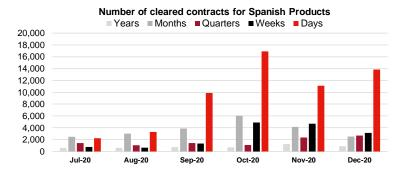


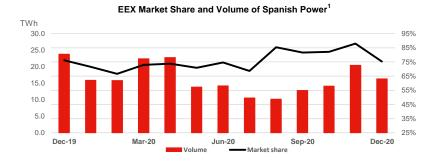
¹The calculation of EEX' market share is based on the figures published by the exchanges and the London Energy Brokers' Association (LEBA) every month-

² Source: Thomson Reuters

EEX Spanish Power Futures







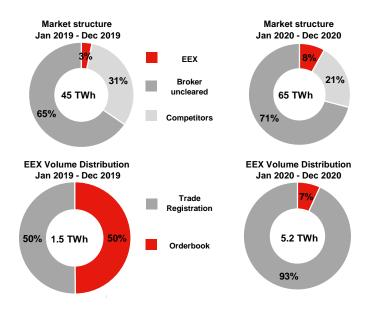




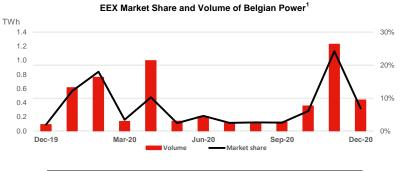
¹The calculation of EEX' market share is based on the figures published by the exchanges and the London Energy Brokers' Association (LEBA) every month-

² Source: Thomson Reuters

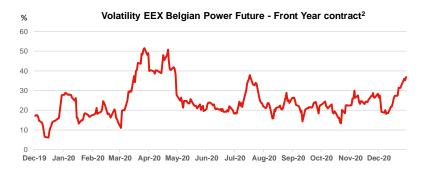
EEX Belgian Power Futures







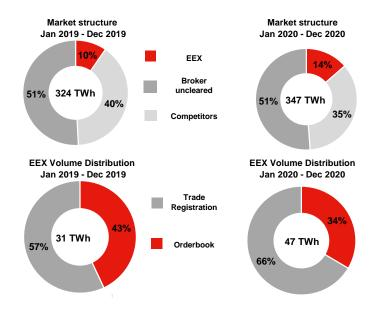




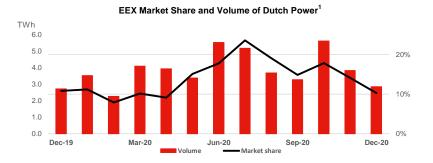
¹The calculation of EEX' market share is based on the figures published by the exchanges and the London Energy Brokers' Association (LEBA) every month-

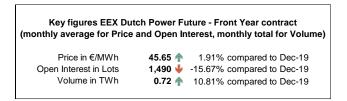
² Source: Thomson Reuters

EEX Dutch Power Futures







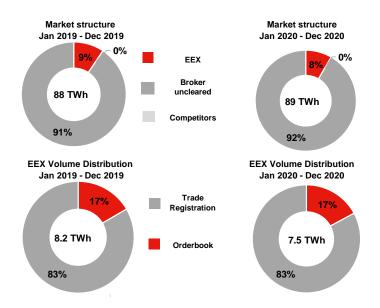


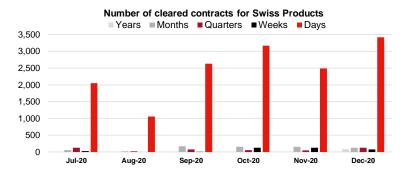


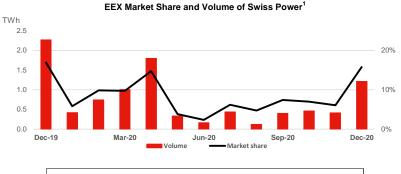
¹The calculation of EEX' market share is based on the figures published by the exchanges and the London Energy Brokers' Association (LEBA) every month-

² Source: Thomson Reuters

EEX Swiss Power Futures







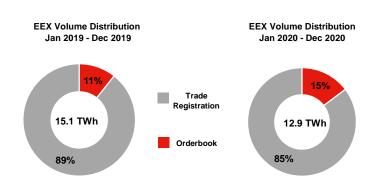




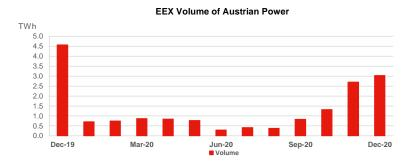
¹The calculation of EEX' market share is based on the figures published by the exchanges and the London Energy Brokers' Association (LEBA) every month-

² Source: Thomson Reuters

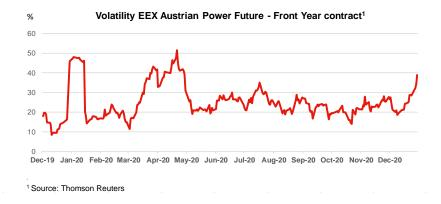
EEX Austrian Power Futures



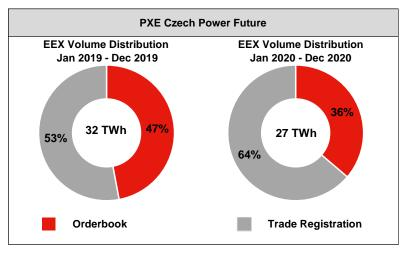


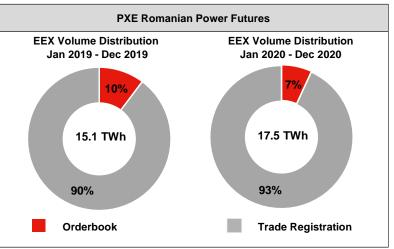


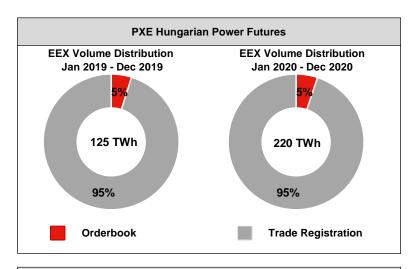


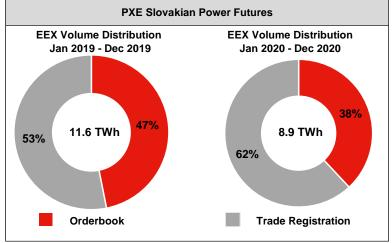


EEX Eastern-European Power Futures









Other EEX Power Derivatives Markets

Product	EEX Volume Jan 2020 – Dec 2020	EEX Volume Jan 2019 – Dec 2019
Greek Power Futures	3.23 TWh	0.73 TWh
Nordic Power Futures	5.59 TWh	0.89 TWh
GB Power Futures	3.55 TWh	0.62 TWh
PXE Polish Power Futures	0.03 TWh	0.29 TWh
PXE Slovenian Power Futures	2.23 TWh	1.62 TWh
PXE Bulgarian Power Futures	1.64 TWh	1.55 TWh
PXE Serbian Power Futures	0.26 TWh	0.01 TWh
Japanese Power Futures	0.59 TWh	/ (launched in May 2020)

EEX Options on Power Futures

German Power Options	Volume Jan 2020 – Dec 2020	79.0 TWh
	Volume Jan 2019 – Dec 2019	49.2 TWh

Other EEX Power Options		
Product	Volume (Jan 2020 – Dec 2020)	
French Power Options	0.979 TWh	
Spanish Power Options	0.374 TWh	
Italian Power Options	0.223 TWh	

> eex group

Thank you

Contact

Business Development

Steffen Riediger

Tel. +49 341 2156 528

@ steffen.riediger@eex.com

Sales Europe

Tim Greenwood

Tel. +49 341 2156 212

@ tim.greenwood@eex.com

Sales Asia

Adelfio Ronci

Tel. +65 6206 9828

@ adelfio.ronci@eexasia.com

>eex

> epexspot

> eexasia

> nodal

> ecc

> nodalclear

> grexel

» pxe